# **ZANEEN**®

# **BIONIQ SQUARE DEEP RECESSED**

| A35368      |             | -         | -          | -         |
|-------------|-------------|-----------|------------|-----------|
| base number | Color       | Finishes  | Finishes   | Reflector |
|             | Temperature | (Diamond) | (Triangle) | Ontions   |

1.To build a product code in our configurator select the specify button on the base model # product page

2. To build a manual product code on this datasheet choose from the options listed below in blue font and add the suffix to the base model #

#### **GENERAL**

| Series: Bioniq                |  |
|-------------------------------|--|
| Subseries: Bioniq Square Deep |  |
| Brand: Prolicht               |  |
| Division: Architectural       |  |
| Mounting Type: Recessed       |  |
| Mounting Location: Ceiling    |  |
| Subcategory: Downlight        |  |

| Mounting Type: Recessed                                                                                                                              |
|------------------------------------------------------------------------------------------------------------------------------------------------------|
| Mounting Location: Ceiling                                                                                                                           |
| Subcategory: Downlight                                                                                                                               |
| PHYSICAL                                                                                                                                             |
| Shape: Square                                                                                                                                        |
| Length (mm): 119                                                                                                                                     |
| Length (in): 4 11/16                                                                                                                                 |
| Width (mm): 119                                                                                                                                      |
| Width (in): 4 11/16                                                                                                                                  |
| Depth (mm): 150                                                                                                                                      |
| Depth (in): 5 1/8                                                                                                                                    |
| Ceiling Thickness (mm): 10 / 12.5 / 15                                                                                                               |
| Ceiling Thickness (in): 3/8 or 1/2 or 9/16                                                                                                           |
| Min. Recessing Depth (mm): 170                                                                                                                       |
| Min. Recessing Depth (in): 6 11/16                                                                                                                   |
| Light Distribution: Downlight                                                                                                                        |
| Weight (kg): 0.626                                                                                                                                   |
| Weight (lbs): 1.38                                                                                                                                   |
| Fixture Finish: SSR / BKV / CWI / CRY / HAB / UFT / ITA / RUA / FTG / MYG<br>LOD / PUS / FRO / FUP / KIA / POP / BLS / SPG / MEY / GOH / GUM / CHC / |
|                                                                                                                                                      |

### ELECTRICAL

COM / ABZ / JAG / OBR / MOS / ROR Fixture Material: Aluminum Die Cast

| ELECTRICAL                                                                        |  |
|-----------------------------------------------------------------------------------|--|
| Lamp Type: LED (Zhaga Standard)                                                   |  |
| Input Wattage (W): 16.5                                                           |  |
| Total Output Wattage (W): 14                                                      |  |
| Dimming: Tri-Mode (Non-Dimming and Phase Dimming (120Vac only) and 0-10V Dimming) |  |
| Driver Included: No                                                               |  |
| Driver Location: Recessed Housing                                                 |  |
| Driver Type: Constant Current - Universal                                         |  |
| Driver Class: Class 2                                                             |  |
| Input Voltage (V): 120 - 277                                                      |  |
| Constant Current (MA): 500                                                        |  |

Cut-out Measurements: 114mm / 4 1/2" x 114mm / 4 1/2"

#### LED

| Num | her | of I | FDs. | 1 |
|-----|-----|------|------|---|

| Nulliber of EED3. 1                                |  |
|----------------------------------------------------|--|
| Color Temperature (°K): 2700 / 3000 / 3500 / 4000  |  |
| Max. Delivered Lumen (lm): 940 / 980 / 1029 / 1050 |  |
| Nominal Lumen (lm): 1386 / 1438 / 1511 / 1542      |  |
| CRI: >90 CRI                                       |  |
|                                                    |  |

#### OPTICAL

Reflector°: 20 / 40 / 60

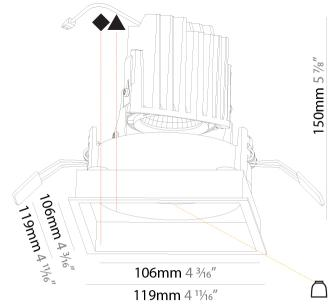
### RATINGS AND CERTIFICATIONS

Certified By: Certified for North American Standards

IP rating: IP20

| PROJECT   |
|-----------|
| TYPE      |
| SPECIFIER |
| QUANTITY  |
| DATE      |
|           |







Page 1/10



# **BIONIQ SQUARE DEEP RECESSED**

A35368-

| PROJECT   |  |
|-----------|--|
| ТҮРЕ      |  |
| SPECIFIER |  |
| QUANTITY  |  |
| DATE      |  |

For Color / Finish Chart & Symbology see Appendix or product page downloadable area.



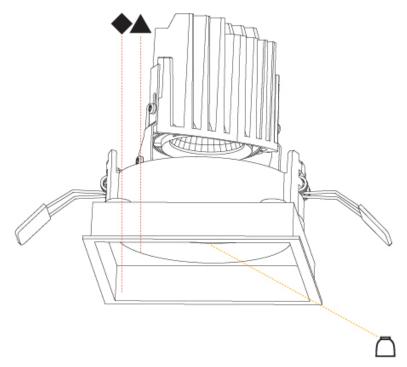












| Color       | 27K   | 35K   | 30K   | 40K ° <b>K</b> |
|-------------|-------|-------|-------|----------------|
| Temperature | 2700K | 3500K | 3000K | 4000K          |
|             | 20    | 40    | 60    |                |
| Reflector   | 20°   | 40°   | 60°   |                |





| A35371      | <b>-</b> -  | _         | -          | -        | -         |
|-------------|-------------|-----------|------------|----------|-----------|
| base number | Color       | Finishes  | Finishes   | Finishes | Reflector |
|             | Temperature | (Diamond) | (Triangle) | (Circle) | Options   |

1.To build a product code in our configurator select the specify button on the base model # product page

2. To build a manual product code on this datasheet choose from the options listed below in blue font and add the suffix to the base model #

#### **GENERAL**

| Series: Bioniq                        |  |
|---------------------------------------|--|
| Subseries: Bioniq Square Deep Comfort |  |
| Brand: Prolicht                       |  |
| Division: Architectural               |  |
| Mounting Type: Recessed               |  |
| Mounting Location: Ceiling            |  |
| Subcategory: Downlight                |  |

| Mounting Type: Recessed                                                                                                                                                               |
|---------------------------------------------------------------------------------------------------------------------------------------------------------------------------------------|
| Mounting Location: Ceiling                                                                                                                                                            |
| Subcategory: Downlight                                                                                                                                                                |
| PHYSICAL                                                                                                                                                                              |
| Shape: Square                                                                                                                                                                         |
| Length (mm): 119                                                                                                                                                                      |
| Length (in): 4 11/16                                                                                                                                                                  |
| Width (mm): 119                                                                                                                                                                       |
| Width (in): 4 11/16                                                                                                                                                                   |
| Depth (mm): 150                                                                                                                                                                       |
| Depth (in): 5 $\frac{7}{8}$                                                                                                                                                           |
| Ceiling Thickness (mm): 10 / 12.5 / 15                                                                                                                                                |
| Ceiling Thickness (in): 3/8 or 1/2 or 9/16                                                                                                                                            |
| Min. Recessing Depth (mm): 170                                                                                                                                                        |
| Min. Recessing Depth (in): 6 11/16                                                                                                                                                    |
| Light Distribution: Downlight                                                                                                                                                         |
| Weight (kg): 0.69                                                                                                                                                                     |
| Weight (lbs): 1.5                                                                                                                                                                     |
| Fixture Finish: SSR / BKV / CWI / CRY / HAB / UFT / ITA / RUA / FTG / MYG / LOD / PUS / FRO / FUP / KIA / POP / BLS / SPG / MEY / GOH / GUM / CHC / COM / ABZ / JAG / OBR / MOS / ROR |
|                                                                                                                                                                                       |

### **ELECTRICAL**

Fixture Material: Aluminum Die Cast

Cut-out Measurements: 114mm / 4 1/2" x 114mm / 4 1/2"

Lamp Type: LED (Zhaga Standard) Input Wattage (W): 16.5 Total Output Wattage (W): 14 Dimming: Tri-Mode (Non-Dimming and Phase Dimming (120Vac only) and 0-10V Dimming) Driver Included: No Driver Location: Recessed Housing Driver Type: Constant Current - Universal Driver Class: Class 2 Input Voltage (V): 120 - 277 Constant Current (MA): 350

#### LED

Number of LEDs: 1

Color Temperature (°K): 2700 / 3000 / 3500 / 4000 Max. Delivered Lumen (lm): 940 / 980 / 1029 / 1050 Nominal Lumen (lm): 1386 / 1438 / 1511 / 1542 CRI: >90 CRI Lamp Life (hrs): 50000

#### OPTICAL

Reflector°: 20 / 40 / 60

#### RATINGS AND CERTIFICATIONS

Certified By: Certified for North American Standards

IP rating: IP20





















PROJECT
TYPE
SPECIFIER
QUANTITY
DATE

A35371-

For Color / Finish Chart & Symbology see Appendix or product page downloadable area.







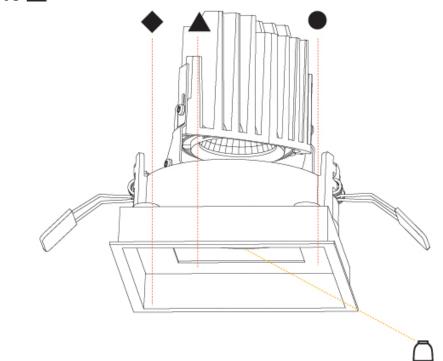












| Color       | 27K   | 35K   | 30K   | 40K   | °K |
|-------------|-------|-------|-------|-------|----|
| Temperature | 2700K | 3500K | 3000K | 4000K |    |
|             | 20    | 40    |       | 60    |    |
| Reflector   | 20°   | 40°   |       | 60°   |    |



# ZANEEN

# **BIONIQ SQUARE DEEP RECESSED**

| Λ | ~  | c |   |   | 1 |   |
|---|----|---|---|---|---|---|
| A | .5 | 2 | 2 | Э | Z | - |

base number

(Triangle)

1.To build a product code in our configurator select the specify button on the base model # product page 2. To build a manual product code on this datasheet choose from the

options listed below in blue font and add the suffix to the base model #

#### **GENERAL**

Series: Bioniq Subseries: Bioniq Square Deep Brand: Prolicht Division: Architectural Mounting Type: Recessed Mounting Location: Ceiling

Subcategory: Downlight PHYSICAL Shape: Square Length (mm): 119 Length (in): 4 11/16 Width (mm): 119 Width (in): 4 1/16 Depth (mm): 150 Depth (in):  $5\frac{7}{8}$ Ceiling Thickness (mm): 10 / 12.5 / 15 Ceiling Thickness (in): 3/8 or 1/2 or 9/16 Min. Recessing Depth (mm): 170 Min. Recessing Depth (in): 6 11/16 Light Distribution: Downlight Weight (kg): 0.592 Weight (lbs): 1.31

Fixture Finish: SSR / BKV / CWI / CRY / HAB / UFT / ITA / RUA / FTG / MYG / LOD / PUS / FRO / FUP / KIA / POP / BLS / SPG / MEY / GOH / GUM / CHC / COM / ABZ / JAG / OBR / MOS / ROR

Fixture Material: Aluminum Die Cast

Cut-out Measurements: 114mm / 4 1/2" x 114mm / 4 1/2"

#### **ELECTRICAL**

Lamp Type: LED (Zhaga Standard) Total Output Wattage (W): 15 Dimming: Dali Dimming Driver Included: No **Driver Location: Recessed Housing** Driver Type: Constant Current 120Vac Housing: See components Input Voltage (V): 120 Constant Current (MA): 350

Number of LEDs: 1 Color Temperature (°K): Warm Dim Max. Delivered Lumen (lm): 760 Nominal Lumen (lm): 1140 CRI: >90 CRI Lamp Life (hrs): 50000 OPTICAL

Reflector°: 20 / 40 / 60

Adjustability: Rotational 355°; Tilt 30°

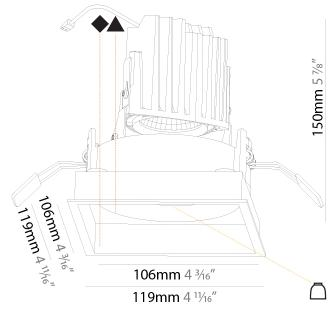
#### **RATINGS AND CERTIFICATIONS**

Certified By: Certified for North American Standards

IP rating: IP20

| PROJECT   |  |  |
|-----------|--|--|
| TYPE      |  |  |
| SPECIFIER |  |  |
| QUANTITY  |  |  |
| DATE      |  |  |













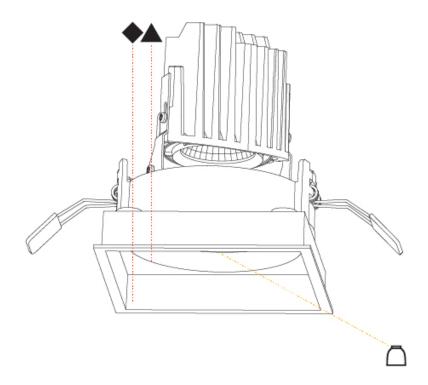




# **BIONIQ SQUARE DEEP RECESSED**

A35552-

| PROJECT   |  |
|-----------|--|
| ТУРЕ      |  |
| SPECIFIER |  |
| QUANTITY  |  |
| DATE      |  |







| A35553      | -                     | -                      | -                    | -         |
|-------------|-----------------------|------------------------|----------------------|-----------|
| base number | Finishes<br>(Diamond) | Finishes<br>(Triangle) | Finishes<br>(Circle) | Reflector |

1.To build a product code in our configurator select the specify button on the base model # product page

2. To build a manual product code on this datasheet choose from the options listed below in blue font and add the suffix to the base model #

#### **GENERAL**

| Series: Bioniq                        |  |
|---------------------------------------|--|
| Subseries: Bioniq Square Deep Comfort |  |
| Brand: Prolicht                       |  |
| Division: Architectural               |  |
| Mounting Type: Recessed               |  |
| Mounting Location: Ceiling            |  |
| Subcategory: Downlight                |  |

| Division: Architectural                                                                                                                                                               |
|---------------------------------------------------------------------------------------------------------------------------------------------------------------------------------------|
| Mounting Type: Recessed                                                                                                                                                               |
| Mounting Location: Ceiling                                                                                                                                                            |
| Subcategory: Downlight                                                                                                                                                                |
| PHYSICAL                                                                                                                                                                              |
| Shape: Square                                                                                                                                                                         |
| Length (mm): 119                                                                                                                                                                      |
| Length (in): 4 11/16                                                                                                                                                                  |
| Width (mm): 119                                                                                                                                                                       |
| Width (in): 4 11/16                                                                                                                                                                   |
| Depth (mm): 150                                                                                                                                                                       |
| Depth (in): $5\frac{7}{8}$                                                                                                                                                            |
| Ceiling Thickness (mm): 10 / 12.5 / 15                                                                                                                                                |
| Ceiling Thickness (in): 3/8 or 1/2 or 9/16                                                                                                                                            |
| Min. Recessing Depth (mm): 170                                                                                                                                                        |
| Min. Recessing Depth (in): 6 11/16                                                                                                                                                    |
| Light Distribution: Downlight                                                                                                                                                         |
| Weight (kg): 0.656                                                                                                                                                                    |
| Weight (lbs): 1.45                                                                                                                                                                    |
| Fixture Finish: SSR / BKV / CWI / CRY / HAB / UFT / ITA / RUA / FTG / MYG / LOD / PUS / FRO / FUP / KIA / POP / BLS / SPG / MEY / GOH / GUM / CHC / COM / ABZ / JAG / OBR / MOS / ROR |
|                                                                                                                                                                                       |

Fixture Material: Aluminum Die Cast

Cut-out Measurements: 114mm / 4 1/2" x 114mm / 4 1/2"

| ELECTRICAL                             |
|----------------------------------------|
| Lamp Type: LED (Zhaga Standard)        |
| Total Output Wattage (W): 15           |
| Dimming: Dali Dimming                  |
| Driver Included: No                    |
| Driver Location: Recessed Housing      |
| Driver Type: Constant Current - 120Vac |
| Housing: See components                |
| Input Voltage (V): 120                 |
| Constant Current (MA): 350             |
| LED                                    |

| LED                              |  |
|----------------------------------|--|
| Number of LEDs: 1                |  |
| Color Temperature (°K): Warm Dim |  |
| Max. Delivered Lumen (lm): 760   |  |
| Nominal Lumen (lm): 1140         |  |
| CRI: >90 CRI                     |  |
| Lamp Life (hrs): 50000           |  |
| OPTICAL                          |  |

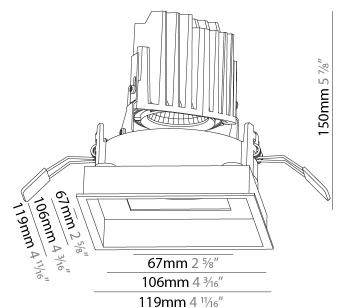
Reflector°: 20 / 40 / 60

### **RATINGS AND CERTIFICATIONS**

Certified By: Certified for North American Standards IP rating: IP20

| PROJECT   |  |  |  |
|-----------|--|--|--|
| TYPE      |  |  |  |
| SPECIFIER |  |  |  |
| QUANTITY  |  |  |  |
| DATE      |  |  |  |













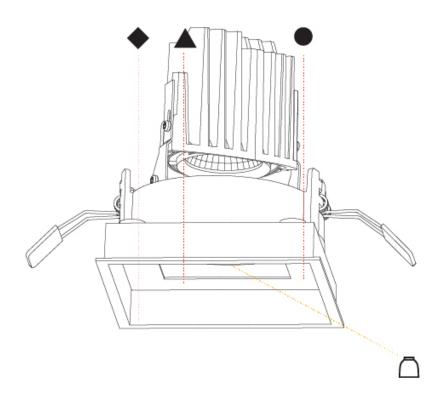






A35553-

| PROJECT   |  |
|-----------|--|
| ГҮРЕ      |  |
| SPECIFIER |  |
| YTITNAUÇ  |  |
| DATE      |  |
|           |  |







### **BIONIQ**

COLOR FINISH CHART

| PROJECT   |  |
|-----------|--|
| ТҮРЕ      |  |
| SPECIFIER |  |
| QUANTITY  |  |
| DATE      |  |

#### **Fixture Finish**



**Digital:** Not all screens are calibrated the same, and therefore, colors will appear differently between screens. **Physical:** When texture is involved, there will be variations in color, character and tone within a product series and between product families.

**Gun Metal:** No Gun Metal finish is alike. It combines a mixture of transparent and black color particles which ensures a highly individual effect and no luminaire being identical. **Champagne Cream, Copper Mine, Ancient Bronze + Jazz Gold:** These finishes have slight fading from specific powder coating production. Each luminaire will slightly vary.





# **BIONIQ**

|  | PROJECT   |
|--|-----------|
|  | TYPE      |
|  | SPECIFIER |
|  | QUANTITY  |
|  | DATE      |
|  |           |

## **LEGEND**

| F             |                                                              | _        |                                                              |                  | special LED (upon request) RGR_RGRW_tunable                                                    |
|---------------|--------------------------------------------------------------|----------|--------------------------------------------------------------|------------------|------------------------------------------------------------------------------------------------|
| <u></u>       | floor-mounted                                                | ¥        | pivotable                                                    | *                | special LED (upon request) RGB, RGBW, tunable,<br>gold+, meat+, art+, fashion+                 |
| 7             | wall and ceiling: recessed and surface mounted               | S        | rotating                                                     | 0                | warm dim / natural dimming LED                                                                 |
| $\uparrow$    | ceiling-mounted and wall-mounted                             | Œ        | illuminate tilted                                            | 0                | rechargeable battery powered                                                                   |
| $\rightarrow$ | wall-mounted                                                 | I        | color of suspension cable                                    |                  | fixture with natural vivid LED (upon request)                                                  |
| Y             | omni-directional light distribution                          | <b>←</b> | length of suspension cable                                   | CRI              | color rendering index                                                                          |
| À             | direct light distribution                                    |          | reflector degree selection                                   | <b>℃</b> K       | color temperature                                                                              |
| X             | direct/indirect light distribution                           | s s      | super spot                                                   | LM               | lumen (luminous flux)                                                                          |
| Y             | indirect light distribution                                  | *        | lens                                                         | ₩                | efficacy (lumens per watt)                                                                     |
|               | asymmetric light distribution                                | 8        | lens pack                                                    | UGR              | Unified Glare Rating (UGR) range from 5-40                                                     |
| Ā             | aura light distribution                                      | 0        | shine ring                                                   | *                | marine grade (AISI 316 stainless steel)                                                        |
| R             | round wall or ceiling cut-out                                | 0        | integrated shine ring with diffuser                          | 30               | walk on                                                                                        |
| Z)            | square wall or ceiling cut-out                               | Ġ        | free individual colors 01-29                                 | <b>②</b>         | drive on                                                                                       |
| 4             | the supplied jig specifies the cutout dimensions             | 6        | individual colors: 00 (free of charge), 01-25 (extra charge) | DSC              | Dark Sky Compliance                                                                            |
| <b>□+</b> *   | minimum distance (meters) lamp - object                      | <b>♦</b> | luminaire part to be colored (F1)                            | Ġ                | Americans with Disabilities Act (less than 4" off the wall located between 27"-84" from floor) |
| $\hat{\pm}$   | recessed depth                                               | lack     | luminaire part to be colored (F2)                            |                  | lamp protected against explosion                                                               |
| <b>1</b>      | ceiling thickness in mm                                      |          | luminaire part to be colored (F3)                            |                  | blown glass using traditional methods by master glass blower                                   |
| 1             | ceiling thickness selection                                  |          | luminaire part to be colored (F4)                            | <b>●</b> ®       | acoustic material                                                                              |
|               | dimmable DP (phase), DV (0-10V), DD (dali), DS (step-dim)    | •        | luminaire part to be colored (F5)                            |                  | protection class I, protection insulation                                                      |
| <b>₩</b>      | included or excluded LED driver/transformer/<br>control gear | •        | color of 3-circuit adaptor                                   |                  | protection class II, protection insulation                                                     |
| 8             | separately switchable                                        | $\odot$  | indirect diffuser                                            |                  | ETL Certified to UL and CSA Standards                                                          |
| <b>9</b>      | sensor                                                       | O        | direct diffuser                                              | շ <b>(</b> Մ) սո | UL Certified to UL and CSA Standards                                                           |
|               | remote control                                               | $\oplus$ | ball-proof (upon request)                                    | <b>(II</b> )     | CSA Certified to UL and CSA Standards                                                          |
| 9             | available upon request                                       | 0        | accessory                                                    | <b>Z</b>         | Certified for North American Standards                                                         |

### **IP RATING**

| IP20 | protected against ingress of solid bodies greater than 12.5mm (finger)                                                                        |
|------|-----------------------------------------------------------------------------------------------------------------------------------------------|
| IP33 | protected against ingress of solid bodies greater than 2.5mm<br>protected against sprays of water up to 60 degrees from the vertical (rain)   |
| IP40 | protected against ingress of solid bodies greater than 1mm (wire) no protection against the ingress of moisture                               |
| IP43 | protected against ingress of solid bodies greater than 1mm (wire) protected against sprays of water up to 60 degrees from the vertical (rain) |
| IP44 | protected against ingress of solid bodies greater than 1mm (wire) protected against water splashed from all directions                        |
| IP54 | protected against limited ingress of dust (wet rooms/covered outdoor areas) protected against water splashed from all directions              |
| IP65 | protected against ingress of dust protected against jets of water                                                                             |
| IP66 | protected against ingress of dust<br>protected against powerful jets of water or heavy seas                                                   |
| IP67 | protected against ingress of dust<br>protected against immersion of water between 15cm - 1m for 30 minutes                                    |
| IP68 | protected against ingress of dust<br>protected against immersion of water under pressure for long periods                                     |

### **IK RATING**

above the surface)

| IK03 | protected against 0.35 joules impact (equivalent to 0.25kg mass dropped from 140mm above the surface) |
|------|-------------------------------------------------------------------------------------------------------|
| IK04 | protected against 0.5 joules impact (equivalent to 0.25kg mass dropped from 200mm above the surface)  |
| IK05 | protected against 0.7 joules impact (equivalent to 0.25kg mass dropped from 280mm above the surface)  |
| IKO6 | protected against 1 joules impact (equivalent to 0.25kg mass dropped from 400mm above the surface)    |
| IK07 | protected against 2 joules impact (equivalent to 0.5kg mass dropped from 400mm above the surface)     |
| IKOB | protected against 5 joules impact (equivalent to 1.7kg mass dropped from 300mm above the surface)     |
| IK09 | protected against 10 joules impact (equivalent to 5.0kg mass dropped from 200mm above the surface)    |
| IK10 | protected against 20 joules impact (equivalent to 5.0kg mass dropped from 400mm above the surface) $$ |

protected against 0.14 joules impact (equivalent to 0.25kg mass dropped from 56mm

protected against 0.2 joules impact (equivalent to 0.25kg mass dropped from 80mm above the surface)  $\,$